## HHC ACO INC. ANNUAL SOLE MEMBER MEETING FOR CALENDAR YEAR 2022

March 30, 2023 At 1:00 p.m. 50 Water Street New York City

### **AGENDA**

### CALL TO ORDER

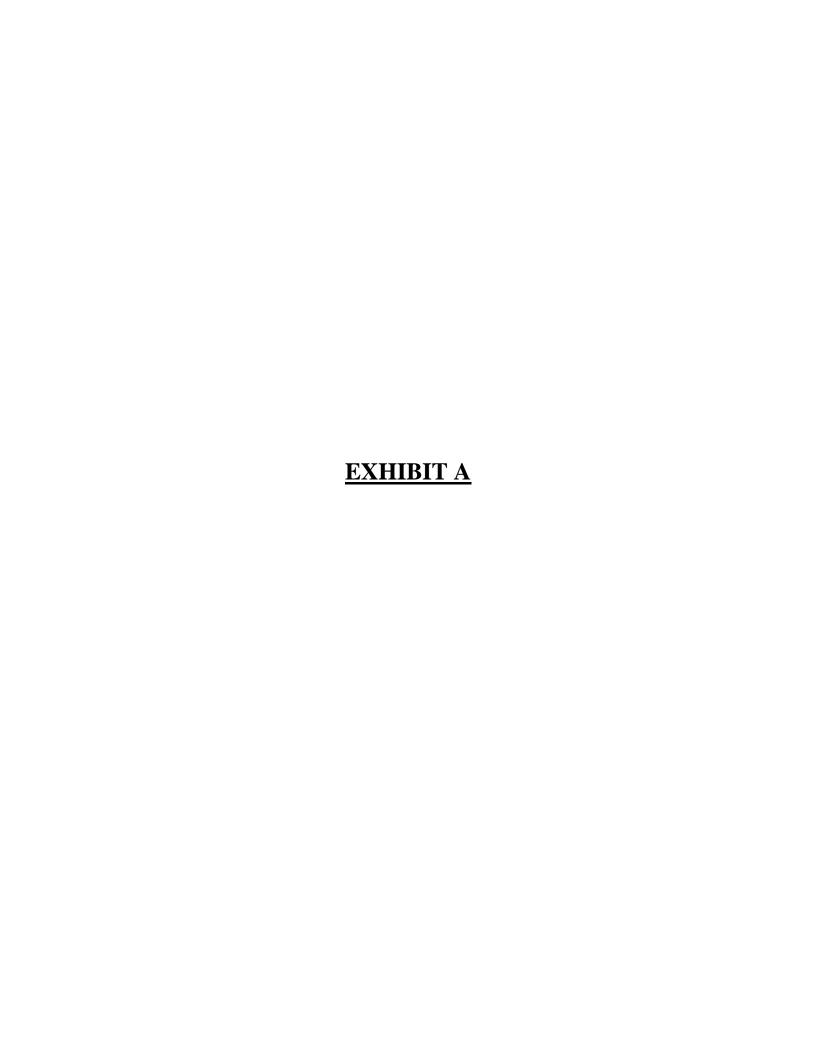
### **OLD BUSINESS**

1. Approve and adopt minutes of the HHC ACO Inc. ("ACO") Membership meeting held on December 16, 2021 (Exhibit A)

### **NEW BUSINESS**

- 2. RESOLUTION Authorizing that each of the following persons be elected, effective immediately, to serve as a Director of HHC ACO Inc. ("ACO") Board of Directors in accordance with the laws of the State of New York, until such person's successor is duly elected and qualified, subject to such person's earlier death, resignation, removal, or termination of his or her employment with any entity that has executed an ACO Participation Agreement or ACO Agreement
- 3. REPORT by ACO Chief Executive Officer Matthew Siegler on the ACO's Participant Change, PY 2021 Performance Results and Projected Recap, and PY 2022 Shared Savings Forecast
- 4. REPORT by ACO Chief Medical Officer David Stevens, M.D. on the ACO's PY 2021 Quality Performance Final Results, PY 2023 and Beyond Quality Measures, Reducing Avoidable Admissions: Driver Diagram, and CAHPS

### **ADJOURNMENT**



## NEW YORK CITY HEALTH AND HOSPITALS CORPORATION ACCOUNTABLE CARE ORGANIZATION SOLE MEMBER ANNUAL MEETING

A meeting of HHC ACO, Inc. Sole Member Annual Meeting of New York City Health and Hospitals Corporation was held via teleconference/videoconference on the  $16^{\rm th}$  day of December, 2021, pursuant to a notice which was sent to all of the Directors of New York City Health and Hospitals Corporation and which was provided to the public by the Secretary. The following Directors participated via teleconference/videoconference:

Mr. José Pagán

Dr. Mitchell Katz

Dr. Shadi Chamany

Ms. Freda Wang - Join at 1:12

Ms. Sally Hernandez-Piñero

Dr. Vincent Calamia

Mr. Phillip Wadle

Mr. Scott French

Mr. Robert Nolan

Mr. Pagán, Chair of New York City Health + Hospitals Board, called the meeting to order at 1:09 p.m. Mr. Pagán chaired the meeting and Ms. Colicia Hercules, Corporate Secretary, kept the minutes thereof.

Mr. Pagán notified the Board and the public that Dr. Shadi Chamany would be representing Dr. Dave Chokshi, Scott French would be representing Steven Banks and Phillip Wadle would be representing Deputy Mayor Melanie Hartzog - all in a voting capacity during this meeting.

Mr. Pagán then turned the meeting over to Matthew Siegler, Chief Executive Officer of HHC ACO, Inc. to present the next items on the agenda.

Mr. Siegler provided an update of the ACO activities during the past year. He highlighted the performance results for performance year 2020 and quality performance metrics, performance year 2021 expenditure projections, challenges driven by post COVID patient acuity and ACO program design issues, drivers of ACO shared savings, and concerns from ACOs on risk adjustment and benchmark calculation.

### ADOPTION OF MINUTES

The minutes of the meeting of the HHC ACO Sole Member meeting held on January 28, 2021, were presented to the Board. On motion made and duly seconded, the Board unanimously adopted the minutes

**RESOLVED**, that the minutes of the meeting of the HHC ACO Sole Member meeting held on January 28, 2021, copies of which have been presented to the Board, be and hereby are adopted.

Mr. Siegler read the resolution into the record:

Authorizing that each of the following persons be elected, effective immediately, to serve as a Director of HHC ACO Inc. (the "ACO") Board of Directors in accordance with the laws of the State of New York:

#### Name:

# Mitchell Katz, M.D. Matthew Siegler, Esq. John Ulberg, Jr. M.P.H. Andrea Cohen, Esq. Gary Kalkut, M.D.

## Nicole Jordan-Martin, M.P.A. Jasmin Moshirpur, M.D.

### Richard Becker, M.D.

Warren Seigel, M.D.

Daniel Napolitano, M.D.

Hyacinth Peart

### Group Represented:

NYC Health + Hospitals

| NYC Health + Hospitals           |
|----------------------------------|
| NYC Health + Hospitals           |
| NYC Health + Hospitals           |
| NYC Health + Hospitals, NYU      |
| Physicians representative at     |
| Bellevue, Cumberland and         |
| Woodhull                         |
| NYC Health + Hospitals           |
| Mt. Sinai Elmhurst Faculty       |
| Practice                         |
| Physician Affiliate Group of New |
| York, P.C.                       |
| Coney Island Medical Practice    |
| Plan, P.C., Harlem Medical       |
| Associated, P.C. and             |
| Metropolitan Medical Practice    |
| Plan, P.C.                       |
| Non-Affiliated Participants      |
| (Community Healthcare Network    |
| and University Physicians of     |

Upon motion made and duly seconded, the Board unanimously approved the resolution.

Dr. Stevens provided an update of the ACO clinical activities during the past year. He highlighted the highest priority patients, the ACO high-utilizer pathway care model, barriers breakdown, 24-hour

Brooklyn)


Medicare Beneficiary

contacts, transportation needs, annual wellness visits, and the plan for 2022.

### OLD BUSINESS/NEW BUSINESS - ADJOURNMENT

After discussion - hearing of no old business or new business to bring before the HHC ACO, Inc. Sole Member Annual Meeting, the meeting was adjourned at 1:53 P.M.

Colicia Hercules Corporate Secretary



## RESOLUTION OF NEW YORK CITY HEALTH AND HOSPITALS CORPORATION (the "CORPORATION")

Authorizing that each of the following persons be elected, effective immediately, to serve as a Director of HHC ACO Inc. (the "ACO") Board of Directors in accordance with the laws of the State of New York, until such person's successor is duly elected and qualified, subject to such person's earlier death, resignation, removal, or termination of his or her employment with any entity that has executed an ACO Participation Agreement or ACO Agreement:

Mitchell Katz, M.D.;

Matthew Siegler, Esq.;

John Ulberg, Jr., M.P.H.;

Andrea Cohen, Esq.;

Nicole Jordan-Martin, M.P.A.;

Hyacinth Peart, a Medicare beneficiary Director;

A Director who shall be the Chief Executive Officer of Physician Affiliate Group of New York, P.C. ("PAGNY");

A Director to be named by NYC Health + Hospitals to represent physicians employed by New York University Grossman School of Medicine and providing services in NYC Health + Hospitals facilities, as specified in a writing by NYC Health + Hospitals that is delivered to the Chairman of the ACO;

A Director to be named by the Icahn School of Medicine at Mount Sinai, doing business as Mt Sinai Elmhurst Faculty Practice (the "Elmhurst FPP"), as specified in a writing by the Elmhurst FPP that is delivered to the Chairman of the ACO;

A Director to be named pursuant to a designation by a majority in number of the Presidents of Coney Island Medical Practice Plan, P.C., Downtown Bronx Medical Associates, P.C., Harlem Medical Associates, P.C., and Metropolitan Medical Practice Plan, P.C. (the "PAGNY FPPs"), as specified in a writing by such majority that is delivered to the Chairman of the ACO; and

A Director to be named by Community Healthcare Network, Inc. (the "Non-Affiliate Participant"), as specified in a writing by such Non-Affiliate Participant that is delivered to the Chairman of the ACO.

**WHEREAS**, the ACO was established as a subsidiary to NYC Health + Hospitals, and the ACO's By-Laws designate NYC Health + Hospitals as the Sole Member of the ACO; and

**WHEREAS**, the ACO's By-Laws state that Directors of the ACO shall be elected annually by the Member.

### NOW, THEREFORE, BE IT

**RESOLVED**, that the Member hereby authorizes that each of the following persons be elected, effective immediately except as noted below, to serve as a Director of the ACO Board of Directors in accordance with the laws of the State of New York, until such person's successor is duly elected and qualified, subject to such person's earlier death, resignation, removal, or termination of his or her employment with any entity that has executed an ACO Participation Agreement or ACO Agreement:

```
Mitchell Katz, M.D.;

Matthew Siegler, Esq.;

John Ulberg, Jr., M.P.H.;

Andrea Cohen, Esq.;

Nicole Jordan-Martin, M.P.A.;

Hyacinth Peart, a Medicare beneficiary Director;
```

York, P.C. ("PAGNY");

A Director who shall be the Chief Executive Officer of Physician Affiliate Group of New

A Director to be named by NYC Health + Hospitals to represent physicians employed by New York University Grossman School of Medicine and providing services in NYC Health + Hospitals facilities, as specified in a writing by NYC Health + Hospitals that is delivered to the Chairman of the ACO;

A Director to be named by the Icahn School of Medicine at Mount Sinai, doing business as Mt Sinai Elmhurst Faculty Practice (the "Elmhurst FPP"), as specified in a writing by the Elmhurst FPP that is delivered to the Chairman of the ACO;

A Director to be named pursuant to a designation by a majority in number of the Presidents of Coney Island Medical Practice Plan, P.C., Downtown Bronx Medical Associates, P.C., Harlem Medical Associates, P.C., and Metropolitan Medical Practice Plan, P.C. (the "PAGNY FPPs"), as specified in a writing by such majority that is delivered to the Chairman of the ACO; and

A Director to be named by Community Healthcare Network, Inc. (the "Non-Affiliate Participant"), as specified in a writing by such Non-Affiliate Participant that is delivered to the Chairman of the ACO.



## **ACO**






# NYC Health + Hospitals Accountable Care Organization

**Annual Sole Member Meeting** 

March 30, 2023



Matthew Siegler. CEO of HHC ACO Inc.

David Stevens, MD CMO of HHC ACO Inc.





- Approve and Adopt Meeting Minutes
- HHC ACO Inc. Board of Directors
  - Resolution
- CEO Updates
  - Participant List Change
  - PY 2021 Performance Results and Projected Recap
  - PY 2022 Shared Savings Forecast
- CMO Updates
  - PY 2021 Quality Performance Final Results
  - PY 2023 and Beyond Quality Measures
  - Reducing Avoidable Admissions: Driver Diagram
  - CAHPS



## HHC ACO Inc. Board of Directors Resolution

Authorizing that each of the following persons be elected, effective immediately, to serve as a Director of HHC ACO Inc. (the "ACO") Board of Directors in accordance with the laws of the State of New York.

| NAME                         | GROUP REPRESENTED   |
|------------------------------|---|
| Mitchell Katz, M.D.          | NYC Health + Hospitals  |
| Matthew Siegler, Esq.        | NYC Health + Hospitals  |
| John Ulberg, Jr., M.P.H.     | NYC Health + Hospitals  |
| Andrea Cohen, Esq.           | NYC Health + Hospitals  |
| Gary Kalkut, M.D.            | NYC Health + Hospitals, recommended by NYU to represent their employed physicians at Bellevue, Cumberland, and Woodhull   |
| Nicole Jordan-Martin, M.P.A. | NYC Health + Hospitals  |
| Jasmin Moshirpur, M.D.       | Mt. Sinai Elmhurst Faculty Practice   |
| Vacant                       | Physician Affiliate Group of New York, P.C.   |
| Warren Seigel, M.D.          | Coney Island Medical Practice Plan, P.C., Downtown Bronx Medical Associates P.C., Harlem Medical Associates, P.C., and Metropolitan Medical Practice Plan, P.C. |
| Daniel Napolitano, M.D.      | Non-Affiliated Participants (Community Healthcare Network and University Physicians of Brooklyn)  |
| Hyacinth Peart               | Medicare Beneficiary  |



## **Participant List Change**

## **Participant List Change For PY 2023**

University Physicians of Brooklyn (UPB) and SUNY Health Science Center of Brooklyn (SUNY), are no longer participating in HHC ACO Inc.



# PY 2021 Performance Results and Projected Recap

| <ul> <li>PY 2021 Performance Results</li> <li>9 Consecutive Years of Success</li> </ul> | PY 2021   | Total<br>(2013-2021) |
|---|-----------|----------------------|
| Savings to Medicare (\$)  | 5,451,716 | 72,763,907           |
| Earned Performance Payment (\$)   | 4,007,011 | 39,116,877           |

Performance from past contracts available in the Appendix

### PY 2021 Projected Recap

| Per Beneficiary<br>Expenditure  | Forecasts (No Risk-adjustments, incomplete claims) |          |          |          | Final<br>Result |  |
|---------------------------------|--|----------|----------|----------|-----------------|--|
|                                 | Q1   | Q2       | Q3       | Q4       |                 |  |
| Benchmark                       | \$11,784   | \$12,889 | \$13,082 | \$13,210 | \$14,045        |  |
| Actual                          | \$11,974   | \$12,723 | \$13,164 | \$13,342 | \$13,381        |  |
| Savings/Losses                  | -\$190   | \$166    | -\$82    | -\$133   | \$664           |  |
| Minimum<br>Savings/Losses       | ±\$363   | ±\$401   | ±\$411   | ±\$417   | ±443            |  |
| Eligible to Earn Shared Savings | No   | No       | No       | No       | Yes             |  |

- Never projected to earn shared savings
- Risk-adjustments for our regional expenditure seem to be the main factor
  - Difficult to predict mid-year
  - Not included in the forecasts
- 2022 can follow a similar pattern



## **PY 2022 Shared Savings Forecast**

Projections based on CMS data from 2022 indicate that the ACO will be able to earn shared savings and will not owe money to CMS

- Projected Savings/losses: \$466 per beneficiary
- Projected Threshold to earn Shared Savings: \$434 per beneficiary
- Continue to see increase in benchmark and actual expenditure
- CMS policy for Public Health Emergency (PHE) still in effect, the ACO will not owe CMS for any loss

| Per Beneficiary Expenditure     | 2022 Q1* | 2022 Q2  | 2022 Q3  | 2022 Q4  |
|---------------------------------|----------|----------|----------|----------|
| Benchmark                       | \$11,981 | \$13,050 | \$13,468 | \$13,237 |
| Actual                          | \$10,631 | \$12,690 | \$13,243 | \$12,771 |
| Savings/Losses                  | \$1,350  | \$360    | \$225    | \$466    |
| Minimum Savings/Losses          | ±\$381   | ±\$419   | ±\$437   | ±\$434   |
| Eligible to Earn Shared Savings | Yes      | No       | No       | Yes      |

<sup>\*</sup>Q1 expenditure reduced due to the Omicron outbreak

Factors not controlled

- Risk adjustments
- Incomplete claims



# PY 2021 Quality Performance Final Results

- Earned <u>all</u> eligible sharing savings
  - Final score 79.54 (MSSP benchmark 61.69)
- Strongest in Prevention and Chronic Disease measures

| Sample Measures                         | PY 2019 Score | PY 2020 Score | PY 2021 Score |
|---|---------------|---------------|---------------|
| DM: Hemoglobin A1c Poor Control (>9%)*  | 18            | 21            | 15            |
| Hypertension Control                    | 74            | 65            | 67            |
| Depression Screening and Follow up Plan | 88            | 83            | 80            |

• CAHPS performance similar to past years:

| Sample Measure                             | PY 2019 Score PY 2020 Score PY 2021 Score |          |    |  |  |
|--|---|----------|----|--|--|
| CAHPS: Patients' Rating of Provider (0-10) | 90  | Not Done | 89 |  |  |

Need improvement in Readmissions and MCC Admissions:

|  | PY 2021 Score |
|--|---------------|
| 30-Day, All-Cause Unplanned Readmission Rate*                                  | 18%           |
| All-Cause, Unplanned Admissions for Patients with Multiple Chronic Conditions* | 45%           |

\* A lower rate corresponds to higher quality



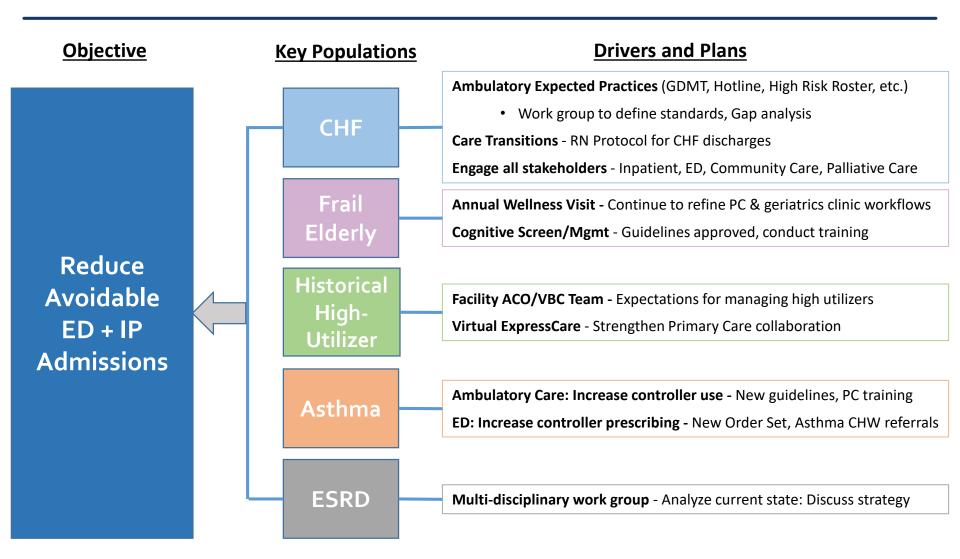


# PY 2023 and Beyond Quality Measures

| Measures   | Measure Type   | Level of Concern |
|--|----------------|------------------|
| CAHPS: 10 Summary Questions                      | Survey         |                  |
| DM: A1C <9% (All Payors)                         | Registry-based |                  |
| Depression: Screening and Follow up (All Payors) | Registry-based |                  |
| HTN: <140/90 (All Payors)                        | Registry-based |                  |
| Admissions: Multiple Chronic Conditions          | Claims         |                  |
| Readmissions: All Cause                          | Claims         |                  |



# Reducing Avoidable Admissions: Driver Diagram



|                      | Measure Name                                       | Percentile<br>Rank |
|----------------------|--|--------------------|
|                      | Care Coordination                                  | 30th               |
|                      | How Well Your Doctors Communicate                  | 30th               |
|                      | Patients' Rating of Doctor                         | 30th               |
| Provider Driven      | Stewardship of Patient Resources                   | 30th               |
|                      | Health Promotion and Education                     | 70th               |
|                      | Shared Decision Making                             | 30th               |
|                      | Health Status/Functional Status*                   | N/A                |
| Acces Deleted        | Access to Specialists*                             | N/A                |
| Access Related       | Getting Timely Care, Appointments, and Information | 30th               |
| Practice Environment | Courteous and Helpful Office Staff                 | 30th               |

## Focus on Provider Driven measures:

- Facility & PCP Scorecards
- Share recommendations and trainings for PCPs







Have a safe and wonderful year!









# Appendix



# **Performance Results All Contract Years**

|                                 | PY 2013   | PY 2014   | PY 2015    | PY 2016   | PY 2017   | PY 2018   |
|---------------------------------|-----------|-----------|------------|-----------|-----------|-----------|
| Assigned Beneficiaries          | 12,369    | 13,294    | 12,241     | 10,042    | 10,293    | 10,569    |
| Total Savings (\$)              | 7,428,094 | 7,122,016 | 13,118,302 | 3,592,166 | 5,276,973 | 7,262,050 |
| Quality Score (%)               | 100.00%   | 75.78%    | 94.16%     | 90.15%    | 84.40%    | 83.39%    |
| Earned Performance Payment (\$) | 3,639,766 | 2,644,605 | 6,052,364  | 1,586,859 | 2,182,360 | 2,967,275 |

|                                 | PY 2019<br>(Jan - Jun) | PY 2019<br>(Jul-Dec) | PY 2020    | PY 2021   | Total<br>(2013-2021) |
|---------------------------------|------------------------|----------------------|------------|-----------|----------------------|
| Assigned Beneficiaries          | 11,026                 | 9,092                | 9,268      | 8,434     |                      |
| Total Savings (\$)              | 3,343,801              | 4,456,171            | 15,712,618 | 5,451,716 | 72,763,907           |
| Quality Score (%)               | 92.17%                 | 92.17%               | 96.87%     | 79.54%    |                      |
| Earned Performance Payment (\$) | 1,540,960              | 3,080,377            | 11,415,300 | 4,007,011 | 39,116,877           |
|                                 | 4,621,337              |                      |            |           |                      |